Level 3 - All staff Equality duty data 2017

Gender			Disabili	Disability				
	Female	Male		No	Not Known	Yes		
Schools	3,845	984	Schools	3,134	1,624	71		

Ethnicity

	вме	Not known	Prefer not to say	White - British	White - Irish	White - Other	
Schools	211	346	17	3,969	56	2	30

Sexual Orientation

	Bisexual	Gay Man	Heterosexual / Straight	Lesbian / Gay Woman	Not known	Other	Prefer Not To Say
Schools	15	23	2,038	39	2,589	6	119

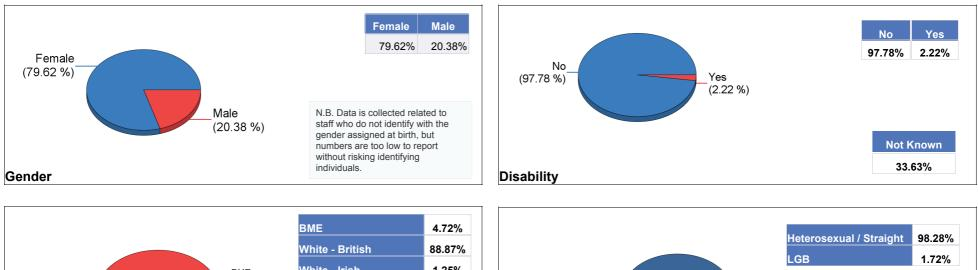
Age Band

	<20	20-24	25-29	30-34	35-39	40-44	45-49	50-54	55-59	60-64	65-69	69+
Schools	23	226	458	486	580	685	854	703	492	244	57	21

Religion

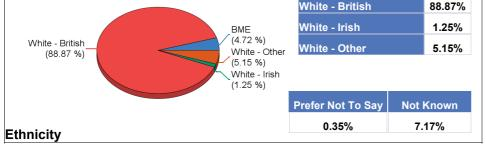
	Christian	No Religion	Not known	Other Religion	Prefer Not To Say
Schools	1,089	1,041	2,454	144	101

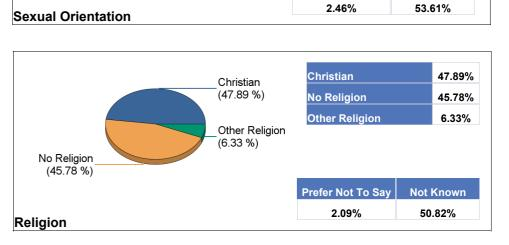
Nursery, Primary, Secondary and Special Schools - all staff



Heterosexual / Straight

(98.28%)





LGB

(1.72 %)

Prefer Not To Say

Not Known

